

# **Cambridge O Level**

CANDIDATE NAME					
CENTRE NUMBER			CANDIDATE NUMBER		

463665340

PHYSICS 5054/41

Paper 4 Alternative to Practical

October/November 2022

1 hour

You must answer on the question paper.

No additional materials are needed.

#### **INSTRUCTIONS**

- Answer all questions.
- Use a black or dark blue pen. You may use an HB pencil for any diagrams or graphs.
- Write your name, centre number and candidate number in the boxes at the top of the page.
- Write your answer to each question in the space provided.
- Do not use an erasable pen or correction fluid.
- Do not write on any bar codes.
- You may use a calculator.
- You should show all your working and use appropriate units.

### **INFORMATION**

- The total mark for this paper is 30.
- The number of marks for each question or part question is shown in brackets [ ].

This document has 12 pages. Any blank pages are indicated.

- 1 A student measures the refractive index of oil.
  - Oil is poured into a semi-circular transparent plastic container as shown in Fig. 1.1.
  - The container is placed on top of a 360° protractor as shown in Fig. 1.2.

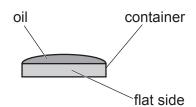


Fig. 1.1

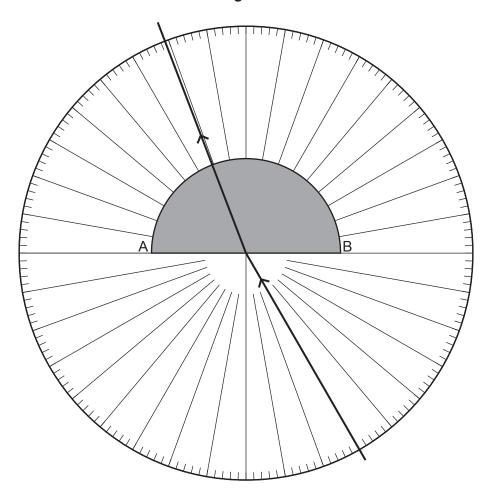


Fig. 1.2 (viewed from above)

(a) The line AB shows the position of the flat side of the plastic container.

A ray of light is incident at the midpoint of AB with an angle of incidence  $i = 30^{\circ}$  as shown in Fig. 1.2.

(i) State **one** property of the oil that is needed to ensure that the experiment works.

.....[1]

(ii) On Fig. 1.2, measure the angle of refraction *r* of the light in the oil.

*r* = ......° [1]

**(b)** The student repeats the procedure described in **(a)** and measures the angle of refraction r for angles of incidence  $i = 15^{\circ}$ ,  $45^{\circ}$ ,  $60^{\circ}$ , and  $75^{\circ}$ . The results are shown in Table 1.1.

Table 1.1

i/°	15	30	45	60	75
r/°	11		31	39	45

(i) Complete Table 1.1 with your value of *r* from (a)(ii).

On the grid provided in Fig. 1.3, plot a graph of r on the y-axis against i on the x-axis. Start your axes from (0,0). Draw a smooth curve of best fit.




Fig. 1.3

[4]

(ii)	Describe the relationship between <i>i</i> and <i>r</i> shown by the graph.
	[1
(iii)	Use your graph to find the value of $r$ when $i = 50^{\circ}$ .

, , ,

Show on the graph how you determine your answer.

*r* = ......° [2]

(iv) Theory suggests that the refractive index *n* of the oil is given by:

$$n = \frac{\sin i}{\sin r}$$

Using i and your value of r from **(b)(iii)**, calculate a value for n. Give your answer to an appropriate number of significant figures.

 $n = \dots$  [2]

(v) On Fig. 1.4, sketch the graph when  $\sin r$  is plotted against  $\sin i$ . No calculations are required.

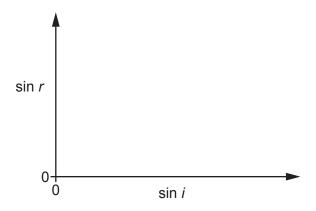


Fig. 1.4

[1]

(c) Suggest **one** reason why the practical method used in this investigation might not give an accurate value for n.

\_\_\_\_\_\_[1]

[Total: 13]

Question 2 starts over the page.

2 A student investigates the cooling of water. The apparatus used is shown in Fig. 2.1.

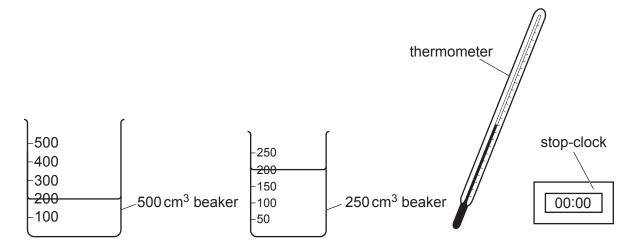


Fig. 2.1

- (a) The student:
  - pours 200 cm<sup>3</sup> of hot water into the 500 cm<sup>3</sup> beaker
  - places the thermometer in the water
  - stirs the water
  - measures the initial temperature of the water
  - uses the clock to find the time taken for the water to cool by 5.0 °C and by 10.0 °C
  - repeats the experiment three times.
  - (i) Explain why the water is stirred before taking a temperature reading.

    [1]

    (ii) The student uses 200 cm<sup>3</sup> of hot water in the same beaker in each test.

State **one** other experimental variable that the student keeps constant to make a fair comparison of the three sets of results.

.....[1

**(b)** Table 2.1 shows the results obtained by the student.

Table 2.1

temperature decrease/°C		average time/s		
	trial 1	trial 2	trial 3	
5.0	82	84	82	
10.0	173	184	185	181

	(i)	Complete Table 2.1 by	calculating the a	verage time	e taken for the water to cool by 5.0°C.
		Give your answer to an	appropriate num	nber of sign	nificant figures.
					[2]
	(ii)				er to cool by 10.0°C is <b>not</b> double the
		time taken for the water	to cool by 5.0°C	j.	
					[1]
(c)		student repeats the exposion the same.	eriment using the	250 cm <sup>3</sup> b	eaker. All other experimental variables
		le 2.2 shows the averagon °C.	ge times taken fo	or the 250	cm <sup>3</sup> beaker to cool by 5.0 °C and by
			Table 2	.2	
			temperature decrease/°C	average time/s	
			5.0	110	
			10.0	250	
	(i)	Describe the difference	in the cooling of	the water	in the two beakers.
		Refer to the results reco	orded in Table 2.	1 and Table	e 2.2 in your answer.
					[1]
	(ii)	Suggest a reason for th	e difference.		
	( )				
					[1]
					[Total: 7]

**3** A student measures the density of a sample of modelling clay. The clay is moulded into a cube as shown in Fig. 3.1.

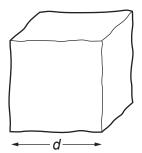


Fig. 3.1

(a)	Suggest one	difficulty	the student	finds when	moulding the	clay into a	cube
-----	-------------	------------	-------------	------------	--------------	-------------	------

.....[1]

**(b) (i)** On Fig. 3.1, measure the length *d* of one side of the cube.

$$d = \dots$$
 cm [1]

(ii) Calculate the volume *V* of the modelling clay using the equation:

$$V = d^3$$

$$V = \dots cm^3 [1]$$

(iii) The student uses a balance to find the mass *m* of the modelling clay as shown in Fig. 3.2.



Fig. 3.2

Calculate the density  $\rho$  of the modelling clay using the equation:

$$\rho = \frac{m}{V}$$

Give the unit of your answer.

 $\rho$  = ...... unit ...... [2]

[Total: 5]

4	A st	tuder	at investigates the current in a resistor of fixed resistance.
	The	follo	wing apparatus is available:
	•	electare lam swift vari 6 V LED	able resistor battery
	(a)	Sta	te which piece of apparatus is used to measure current.
	(b)	(i)	The student measures the current $I$ for a range of potential differences.  Draw a circuit diagram to show the circuit the student uses.
			You may use some or all of the apparatus available.
		(ii)	Describe how the student obtains different values of the potential difference across the fixed resistor.
			[1]
			[Total: 5]

# **BLANK PAGE**

# **BLANK PAGE**

#### **BLANK PAGE**

Permission to reproduce items where third-party owned material protected by copyright is included has been sought and cleared where possible. Every reasonable effort has been made by the publisher (UCLES) to trace copyright holders, but if any items requiring clearance have unwittingly been included, the publisher will be pleased to make amends at the earliest possible opportunity.

To avoid the issue of disclosure of answer-related information to candidates, all copyright acknowledgements are reproduced online in the Cambridge Assessment International Education Copyright Acknowledgements Booklet. This is produced for each series of examinations and is freely available to download at www.cambridgeinternational.org after the live examination series.

Cambridge Assessment International Education is part of Cambridge Assessment. Cambridge Assessment is the brand name of the University of Cambridge Local Examinations Syndicate (UCLES), which is a department of the University of Cambridge.